
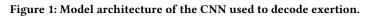
# **Decoding Fatigue: Analyzing Offline Handwriting with Machine** Learning to Detect Perceived Exhaustion





ReLU

MaxPooling2D

## Abstract

The quality and readability of an individual's handwriting and drawing can be influenced by various factors, including their level of physical exertion. This enables us to explore the quantification of exertion by observing an individual's handwriting. To test this hypothesis, we collected data from 17 participants, building a database of handwriting and drawing samples and their corresponding Borg 10 exertion ratings at the time of drawing. In this paper, we investigate using machine learning techniques to estimate perceived exertion before, during, and after physical activity based on handwriting and drawings. We apply a regression model to compare different drawing tasks and demonstrate that perceived exertion can be predicted using simple line drawings. However, more complex sketches and handwriting demand further research. Our findings suggest that interactive systems could use handwriting and drawing to intervene when users experience excessive discomfort.

ReLU

MUM '24. December 01-04. 2024. Stockholm. Sweden

## ACM ISBN 979-8-4007-1283-8/24/12

#### https://doi.org/10.1145/3701571.3703393

#### **CCS** Concepts

MaxPooling2D

ReLU

• Human-centered computing → HCI theory, concepts and models.

MaxPooling2D

1x1

#### Keywords

Exertion, Fatigue, Machine Learning, Drawing, Exhaustion, Discomfort

#### **ACM Reference Format:**

Dominik Schoen, Thomas Kosch, Till Becker, Godfred Antwi-Boasiako, Merret Jung, Ana Laura Chioca Vieira, Max Mühlhäuser, and Florian Müller. 2024. Decoding Fatigue: Analyzing Offline Handwriting with Machine Learning to Detect Perceived Exhaustion. In International Conference on Mobile and Ubiquitous Multimedia (MUM '24), December 01-04, 2024, Stockholm, Sweden. ACM, New York, NY, USA, 3 pages. https://doi.org/10.1145/3701571.3703393

## 1 Introduction and Related Work

During exercise, people perceive sensations from muscles, joints, and the cardiovascular system, contributing to Perceived Exertion [4]. For instance, they may feel the effort, fatigue, muscle aches, and warmth generated by the muscles [3]. Prolonged exertion can also lead to breathlessness, enhancing the sensation of Perceived Exertion [3].

Permission to make digital or hard copies of all or part of this work for personal or classroom use is granted without fee provided that copies are not made or distributed for profit or commercial advantage and that copies bear this notice and the full citation on the first page. Copyrights for third-party components of this work must be honored. For all other uses, contact the owner/author(s).

<sup>© 2024</sup> Copyright held by the owner/author(s).

Perceived exertion is assessed through psychophysics, a field studying how physical stimuli from exercise relate to sensory responses and perception [2–4, 9]. Borg, a psychophysicist, defines Perceived Exertion as the overall perception of exertion, including sensations and feelings of effort and stress due to physical work [4]. Robertson and Noble describe it as "the subjective intensity of effort, strain, discomfort, and/or fatigue experienced during exercise" [14]. This sensation can influence the user when interacting with digital systems. For instance, users experiencing exertion might require a more coarse-grained interaction to enable comfortable input.

Past research not only focused on recognizing written content through Optical Character Recognition (OCR) [7, 11, 18] and Handwritten Text Recognition (HTR)[1, 12], but also examined how it relates to biomechanics, focusing on factors like fatigue, pain, and exertion during writing [5, 10], and using handwriting to observe exertion levels [8, 15, 17] through graphology [13, 16]. Garnacho-Castaño et al. explored how handwriting and drawing relate to bodily fatigue after physical activities [8]. They used heuristic signal processing to show that handwriting patterns change with fatigue, even when muscles have recovered from physical exertion, as measured by lactate levels. This suggests that handwriting can be a tool for assessing fatigue and exertion. Recently, Sesa-Nogueras et al. further investigated how fatigue affects handwriting and the accuracy of signature and text-based recognition systems [17]. They found that fatigue negatively impacts signature-based recognition accuracy.

Our paper combines machine learning with handwriting and drawing analysis to quantify perceived exertion, offering new research opportunities. While previous work showed in theory, that handwriting- and drawing-tasks are feasible to quantify perceived exertion, we extend this approach by using machine learning methods. Unlike heuristic approaches, machine learning models can dynamically learn and find patterns unobserved by heuristic approaches. This work forms the ground-laying work to enable exertion detection from simple drawn shapes. The result shows potential and first insights in which properties and designs of drawingor writing-task enable the detection of insetting exertion. While this approach can be used to automatically quantify exertion, it could also help to detect early motor skill decline in conditions like Parkinson's or arthritis.

#### 2 Data Collection

We first conducted a data-gathering study to enable the investigation using a machine learning approach to quantify perceived exertion. We recruited 17 participants from local gyms who participated in various sports. Each participant received a booklet with detailed instructions and information about the study. They were asked to fill out the survey, as seen in Figure 2, four times during their training sessions when experiencing different perceived exertion levels. Participants were asked to complete the first survey before starting the training session to include recordings with low to no perceived exertion. Finally, participants were also instructed to complete the writing tasks seated, on an even surface, using a provided pen to standardize the writing process.

The survey included three handwriting tasks and a self-rating of perceived exertion based on the BORG scale [4]. The handwriting tasks were as follows: (1) write the English word "jelly," (2) draw

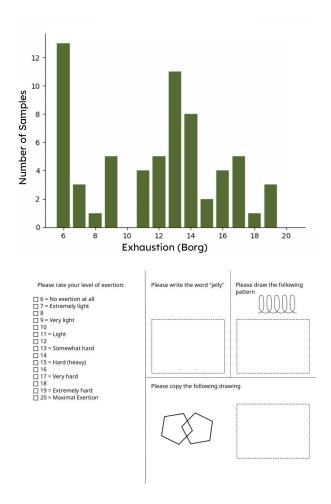


Figure 2: Upper: Number of samples per Borg exhaustion rating. Lower: Writing- and drawing-tasks used to make perceived exertion quantifiable.

a spiral resembling five consecutive loops, and (3) draw two overlapping pentagons. The first two tasks were adapted from Dalia Cilia et al. [6], whose research suggests these tasks may improve classification accuracy in offline handwriting analysis. Task (1) involves copying a common English word with a mix of ascending and descending strokes, while task (2) tests fine motor control with a repetitive pattern, combining elements from Cilia et al. [6] and Garnacho-Castaño, Faundez-Zanuy, and Lopez-Xarbau [8]. The third task, adapted from Garnacho-Castaño, Faundez-Zanuy, and Lopez-Xarbau [8], is a graphical task aimed at assessing cognitive effort. Their work highlighted significant features for "Cognitive Effort" and "Fine Motor Control" tasks through experiments. When exerted, participants showed reduced fine motor control and cognitive effort capabilities, rendering it a very promising candidate for a drawing task.

#### 3 Data Processing

In the following, we evaluated the classification efficiency of using handwriting for detecting fatigue.

Decoding Fatigue: Analyzing Offline Handwriting with Machine Learning to Detect Perceived Exhaustion

MUM '24, December 01-04,	2024, Stockholm, Sweden
--------------------------	-------------------------

Drawing Task	MSE	MAE	R <sup>2</sup> Score
Jelly	8.93	2.22	.36
Spring	7.18	1.84	.61
Pentagons	4.75	1.60	.65
All	11.01	2.40	.37

 Table 1: Results of the CNN regression. Pentagons resulted in the lowest error and highest R<sup>2</sup> Score.

# 3.1 Preprocessing

We scanned the drawing using a scanner (72 dpi). Then, we transformed the scanned drawing into grayscale pictures and rescaled them to the same dimension (350 *times* 470 pixels). The images were then saved with an ID and the exhaustion rating as the file name.

# 3.2 CNN Regression Analysis, Discussion & Future Work

We trained a CNN, including 2D convolutional layers, max-pooling layers, and dense layers with ReLU activation functions for processing the 2D image data, see Figure 1. To promote model generalization, we employed cross-validation during training. The images were grouped based on the specific tasks they represented. After initial training on the separate task datasets yielded suboptimal results, we implemented a continuous learning approach by training the model twice. We incorporated early stopping and monitoring of the validation set loss. This approach reduces the likeliness of overfitting. We evaluated the performance using three metrics: Mean Squared Error (MSE), Mean Absolute Error (MAE), and the R-squared (R<sup>2</sup>) score. MSE and MAE provide insights into the prediction error magnitude, while a significant discrepancy between MSE and the square of MAE may indicate the presence of outliers. The R<sup>2</sup> score, ranging from 0 to 1, assesses how well the model explains data variability, with scores above .7 indicating strong performance. The model was trained four times: once for each task and once on the combined dataset containing all tasks.

Table 1 summarizes the results of the regression. Drawing pentagons resulted in the lowest MSE and MAE while showing the highest  $R^2$  score. This task requires both cognitive effort and precise fine motor control to do right. When exerted, both capabilities are declined compared to a rested state. For the purpose of this study, the small sample size was already enough to show the potential of predicting a user's exertion using drawing tasks and which test shows promising results for further investigation.

In future work, we'll adapt the drawing and writing tasks for digital devices like smartphones and explore using everyday input data to measure perceived exertion. In this study, we used the subjective Borg scale to assess exertion, testing non-invasively if drawing tasks can detect it as an alternative to blood lactate measurements. Starting with non-invasive methods is ethically advantageous because it minimizes participant discomfort and risk. This proof-of-concept study thus lays the groundwork for potentially using these tasks to measure metrics like lactate levels or fine motor skills.

# 4 Conclusion

This paper investigated the prediction performance of perceived exertion through handwriting and hand drawing. We explored this possibility by asking participants to write words and draw figures, which were subsequently used to train a convolutional neural network (CNN) for predicting exertion using regression analysis. Our results show promising results for simple figures, such as line drawings (e.g., pentagons), but less accuracy for more complex drawings and handwriting. Our results suggest that offline handwriting could predict a person's perceived exertion, provided the appropriate writing tasks and suitable machine learning models are used. However, further advancements and research are required, such as gathering additional data, experimenting with various machine learning models, or exploring different writing- and drawing-tasks.

## References

- May Mowaffaq Al-Taee, Sonia Ben Hassen Neji, and Mondher Frikha. 2020. Handwritten Recognition: A Survey. In 2020 IEEE 4th International Conference on Image Processing, Applications and Systems (IPAS). 199–205. https://doi.org/10. 1109/IPAS50080.2020.9334936
- [2] G Borg. 1990. Psychophysical Scaling with Applications in Physical Work and the Perception of Exertion. Scandinavian Journal of Work, Environment & Health 16 (1990), 55–58. https://doi.org/10.5271/sjweh.1815
- [3] Gunnar Borg. 1998. Borg's Perceived Exertion and Pain Scales.
- Gunnar AV Borg and Bruce J Noble. 1974. Perceived Exertion. Exercise and sport sciences reviews 2, 1 (1974), 131–154. https://doi.org/10.1249/00003677-197400020-00006
- [5] Shao-Hsia Chang, Chien-Liang Chen, and Nan-Ying Yu. 2015. Biomechanical Analyses of Prolonged Handwriting in Subjects with and without Perceived Discomfort. *Human Movement Science* 43 (Oct. 2015), 1–8. https://doi.org/10. 1016/j.humov.2015.06.008
- [6] Nicole Dalia Cilia, Tiziana D'Alessandro, Claudio De Stefano, and Francesco Fontanella. 2022. Offline handwriting image analysis to predict Alzheimer's disease via deep learning. In 2022 26th International Conference on Pattern Recognition (ICPR). 2807–2813. https://doi.org/10.1109/ICPR56361.2022.9956359
- [7] Safiullah Faizullah, Muhammad Sohaib Ayub, Sajid Hussain, and Muhammad Asad Khan. 2023. A Survey of OCR in Arabic Language: Applications, Techniques, and Challenges. *Applied Sciences* 13, 7 (Jan. 2023), 4584. https://doi.org/10.3390/app13074584
- [8] Manuel-Vicente Garnacho-Castaño, Marcos Faundez-Zanuy, and Josep Lopez-Xarbau. 2020. On the Handwriting Tasks' Analysis to Detect Fatigue. Applied Sciences 10, 21 (Oct. 2020), 7630. https://doi.org/10.3390/app10217630
- [9] Lynette A Jones. 1986. Perception of Force and Weight: Theory and Research. Psychological bulletin 100, 1 (1986), 29.
- [10] Akisue Kuramoto, Kazuki Hiranai, and Akihiko Seo. 2021. Strategies of Pen Tip Path Estimation and of Workload Comparison for Handwriting Tasks. *IEEE Sensors Journal* 21, 3 (Feb. 2021), 3645–3652. https://doi.org/10.1109/JSEN.2020. 3028605
- [11] Thi Tuyet Hai Nguyen, Adam Jatowt, Mickael Coustaty, and Antoine Doucet. 2021. Survey of Post-OCR Processing Approaches. ACM Comput. Surv. 54, 6 (July 2021), 124:1–124:37. https://doi.org/10.1145/3453476
- [12] A Nikitha, J Geetha, and D.S JayaLakshmi. 2020. Handwritten Text Recognition Using Deep Learning. In 2020 International Conference on Recent Trends on Electronics, Information, Communication & Technology (RTEICT). 388–392. https://doi.org/10.1109/RTEICT49044.2020.9315679
- [13] Ranjitha P and Akshatha Prabhu. 2020. A Review on Challenges and Applications of Digital Graphology. In 2020 International Conference on Electronics and Sustainable Communication Systems (ICESC). 368–374. https://doi.org/10.1109/ ICESC48915.2020.9156013
- [14] Robert J Robertson and Bruce J Noble. 1997. 15 Perception of Physical Exertion: Methods, Mediators, and Applications. *Exercise and sport sciences reviews* 25, 1 (1997), 407–452.
- [15] MG Roulston. 1959. The Fatigue Factor: An Essay Dealing with the Effects of Physical Fatigue on Handwriting Habits. An Unpublished Report of a Study Conducted by the RCMP Crime Detection Laboratories (1959).
- [16] Samsuryadi Samsuryadi, Rudi Kurniawan, and Fatma Susilawati Mohamad. 2021. Automated Handwriting Analysis Based on Pattern Recognition: A Survey. Indonesian Journal of Electrical Engineering and Computer Science 22, 1 (April 2021), 196. https://doi.org/10.11591/ijeecs.v22.i1.pp196-206
- [17] Enric Sesa-Nogueras, Marcos Faundez-Zanuy, and Manuel-Vicente Garnacho-Castaño. 2021. The Effect of Fatigue on the Performance of Online Writer Recognition. Cognitive Computation 13, 5 (Sept. 2021), 1374–1388. https://doi. org/10.1007/s12559-021-09943-5
- [18] Nishant Subramani, Alexandre Matton, Malcolm Greaves, and Adrian Lam. 2021. A Survey of Deep Learning Approaches for OCR and Document Understanding. https://doi.org/10.48550/arXiv.2011.13534 arXiv:2011.13534 [cs]